

gafchromic™ films

tools for radiology and radiotherapy applications

description

Gafchromic™ films are designed to provide fast and highly

accurate measurements for radiology applications and

radiotherapy.

When used with specifically designed Film QA Pro™ software, Gafchromic™ film provides the most com-

and accurate dosimetric measurement. Instant high resolution images provide the high data integrity

to increase confidence and peace of mind for both

radiologist and the patient alike.

key features and benefits


- high spatial resolution and contrast: submillimeter resolution -25 µm or less
- no angular correction or dependence: response is independent of radiation incident angle
- tissue equivalent
- safe to handle in room light
- image develops in real time no chemical processing required
- water resistant: usable with water phantoms
- achieve dose accuracy within 2% when coupled with FilmQA Pro™ Software
- all films can be custom cut to meet the user's specific needs

application

- small field dosimetry: SRS/SBRT
- patient QA: VMAT, IMRT
- radiation field/ light field alignment tests
- start shot tests
- picket fence tests
- flatness and symmetry tests
- position verification for HDR
- dose mapping

gafchromic™ radiotherapy films

- EBT3
- EBT3P
- EBT-XD
- HD-V2
- MD-V3
- RTQA2
- gafchromic™ CK films



patient film

picket fence

start shot



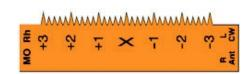


flatness and symmetry

gafchromic™ XR-RV3



gafchromic™ XR-CT2



gafchromic™ XR-M2

gafchromicTM **films** tools for radiology and radiotherapy applications

film application



product	use	recommended dose range	recommended energy range	format	product code
EBT3	Patient QA: IMRT, VMAT, brachytherapy Machine QA: Star Shot test, Picket Fence test, Flatness and Symmetry test	0.2 Gy to 10 cGY	100keV into the MVrange	Box of 25 sheets: size 8 x 10 in	828204
				Box of 10 sheets: size 12.8 x 17 in	828206
EBT4	Patient QA: IMRT, VMAT, brachytherapy Machine QA: Star Shot test, Picket Fence test, Flatness and Symmetry test	0.2 Gy to 10 cGY	100keV into the MVrange	Box of 25 sheets: size 8 x 10 in	973857
	and cymmony took			Box of 10 sheets: size 12.8 x 17 in	973882
EBT3P	EBT3 with the added bonus of punched holes in the film for use with the Gafchromin Quick Phantom	0.2 Gy to 10 cGy	100keV into the MV range	Box of 25 sheets: size 8 x 10 in	841975
EBT-XD	Functional for extended dose ranges. Suitable for SRS/ SBRT	0.4 Gy to 40 Gy	100keV into the MV range	Box of 25 sheets: size 8 x 10 in	859138
HD-V2	High dose dosimetry for use with beams of photons, electrons, protons, ions and neutrons.	10 Gy to 1000 Gy	100keV into the MV range	Box of 5 sheets: size 8 x 10 in	828210
MD-V3	Designed for the measurement of the absorbed dose of high- energy photons.	1 Gy to 100 GY	100keV into the MV range	Box of 5 sheets: size 5 x 5 in	828213
RTQA2- 1010	Machine QA: light field alignment tests, radiation field alignment tests, Star Shot test, Picket Fence test, Flatness and Symmetry test	0.2 Gy to 10 Gy	100keV into the MV range	Box of 25 sheets: size 10 x 10 in	828217
RTQA2- 111	Machine QA: light field alignment tests,brachytherapy	0.2 Gy to 10 Gy	100keV into the MV range	Box of 25 strips: size 1.25 x 11 in	828218
RTQA2- 1417	Machine QA for larger fields: light field alignment tests, radiation field alignment tests, Star Shot test, Picket Fence test, Flatness and Symmetry test	0.2 Gy to 10 Gy	100keV into the MV range	Box of 10 sheets: size 13.8 x 17 in	828219

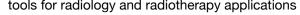
gafchromicTM **films** tools for radiology and radiotherapy applications

film application



product	use	recommended dose range	recommended energy range	format	product code
XR-CT3	Measure radiation beam slice-width and beam position alignment on CT scanners	2 cGy to 20 cGy	~20 keV to 200 keV	Box of 50 strips: size 10 x 1.9 cm	972416
XR-RV3	Surface-peak skin dose measurement in interventional procedures guided by fluoroscopy	0.2 Gy to 10 Gy	~30 keV to 30 MeV	Box of 25 sheets: size 13.8 x 17 in	832486
				Comparator Strip 1 each	828231
XR-M3	Mammography QA Testing	2 cGy to 20 cGy	~20 keV to 200 keV	Box of 50 strips: size 6.5 x 2.3 cm	972417
LD-V1	QA tool for radiology applications	2 cGy to 20 cGY	~20 keV to 200 keV	Box of 10 sheets: size 10 x 12 in	972412
				Box of 10 sheets: size 8 x 12 in	972413

gafchromicTM films tools for radiology and radiotherapy applications





ck films for use with CyberKnife¹ phantoms (1third party owned trademark)

product	product code	format	pieces	pairs	graphic
gafchromic™ EBT3					
ballcube I	828193	2.5 x 2.5 in	20	10	
ballcube II	828195	2.5 x 2.5 in	20	10	
AQA	828191	2.5 x 2.5 in	100	-	
mini ballcube	828215	1.25 x 1.25 in	20	10	
XLT	828223	1.25 x 1.25 in	20	10	
gafchromic™ EBT-XD					
ballcube I	873549	2.5 x 2.5 in	20	10	
ballcube I	873550	2.5 x 2.5 in	20	10	
AQA	873547	2.5 x 2.5 in	100	-	
mini ballcube	873548	1.25 x 1.25 in	20	10	
XLT	873848	1.25 x 1.25 in	20	10	